

# **PRE-SELECTION APPLICATION**

## DELPHI – INFORMATION SYSTEM OF THE UNIVERSITY OF ROME TOR VERGATA

Level 2 Master Course Protection against CBRNe events



Department of Industrial Engineering and School of Medicine and Surgery

GO TO THE WEBSITE 'DELPHI'

# https://delphi.uniroma2.it/totem/jsp/index.jsp and select the ENGLISH FLAG



Level 2 Master Course Protection against CBRNe events



## CLICK ON STUDENT SECTION



Level 2 Master Course Protection against CBRNe events



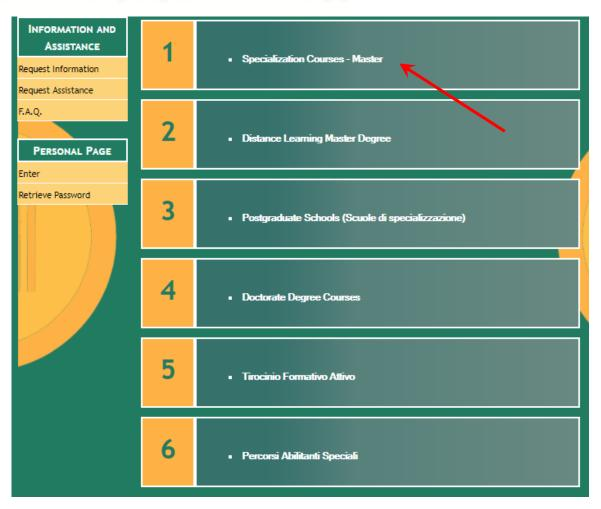
## SELECT A. POSTGRADUATE COURSES



Level 2 Master Course <u>Protection against CBRNe events</u>



## SELECT 1. SPECIALIZATION COURSES - MASTER



Level 2 Master Course <u>Protection against CBRNe events</u>



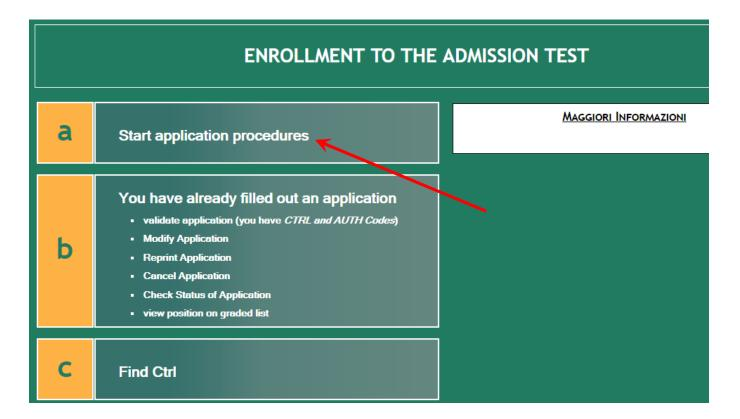
## CLICK ON 1. ENROLLMENT TO THE ADMISSION TEST FOR THE MASTER/SPECIALIZATION COURSES



Level 2 Master Course <u>Protection against CBRNe events</u>



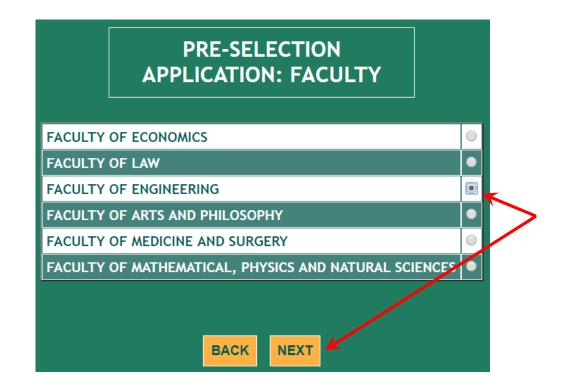
## CLICK ON a. START APPLICATION PROCEDURES



Level 2 Master Course <u>Protection against CBRNe events</u>



### SELECT FACULTY OF ENGINEERING AND THEN CLICK ON NEXT



Level 2 Master Course Protection against CBRNe events



## SELECT PHZ PROTECTION AGAINST CBRNe EVENTS – PROTEZIONE DA EVENTI CBRNe (Corso Avanzato) MASTER II LIVELLO AND THEN CLICK ON NEXT

	PRE-SELECTION APPLICATION: ACT COMPETITIONS	ΓΙνε			
	Select the active procedure managed by the Information System University. However, the School may have prepared its own procedures for specific commitments provided. For more information, visit the School's web site: http://www.ing.uniroma2.it	n of the			
CODE	NAME	COURSE TYPE	NOTES	DEADLINE	
РНҮ	PROTECTION AGAINST CBRNe EVENTS – PROTEZIONE DA EVENTI CBRNe (CORSO AVANZATO)			15/01/2017	 ©

Level 2 Master Course Protection against CBRNe events



IF YOU HAVE THE ITALIAN FISCAL CODE, SELECT **POSTI NON RISERVATI**, THEN CLICK ON NEXT

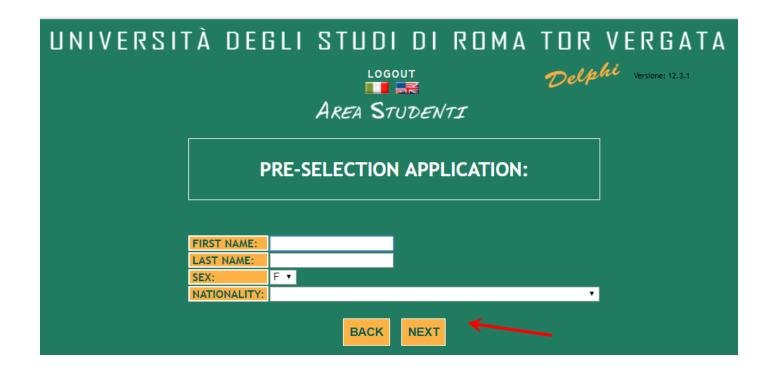
IF YOU ARE A FOREIGN STUDENT WITHOUT AN ITALIAN FISCAL CODE, SELECT CITTADINI STRANIERI RESIDENTI ALL'ESTERO PRIVI DI CODICE FISCALE / FOREIGNER WITHOUT AN ITALIAN FISCAL CODE (CODICE FISCALE), THEN CLICK ON NEXT



Level 2 Master Course Protection against CBRNe events



## FILL OUT THE PRE-SELECTION APPLICATION FORM WITH ALL THE INFORMATION REQUIRED AND CLICK ON **NEXT** TO CONTINUE



Level 2 Master Course <u>Protection against CBRNe events</u>



## FOR ORGANIZATIONAL REASONS, IT IS BETTER TO INSERT ALSO NOT MANDATORY INFORMATION IF AVAILABLE

PRE-SELECTION APPLICATION:						
DATE OF BIRTH: * (DD/MM/YYYY)						
CLICK TO INSERT COUNTRY (SELECT EE FIRST AND THEN COUNTRY FROM LIST)	COUNTRY OF BIRTH: *					
STATE/PROVINCE: *						
EMAIL: * MOBILE NUMBER:						
ACCOUNT SKYPE:						
Fields marked with * are	e mandatory.					

Level 2 Master Course Protection against CBRNe events



#### PERMANENT RESIDENCE ADDRESS: \* (PLEASE INCLUDE STREET, SOUARE, ...) LICK TO INSERT TOWN (OR COUNTRY (SELECT EE COUNTRY): FIRST AND THEN COUNTRY FROM LIST) STATE/PROVINCE: \* FOREIGN CITY \* ZIP CODE: \* TELEPHONE NUMBER: (Fill out only if different from CURRENT RESIDENCE permanent address) ADDRESS: \* PLEASE INCLUDE STREET, SQUARE, ...) CLICK TO INSERT TOWN (OR COUNTRY (SELECT EE COUNTRY): FIRST AND THEN COUNTRY FROM LIST) STATE/PROVINCE: \* FOREIGN CITY \* ZIP CODE: \* TELEPHONE NUMBER: Fields marked with \* are mandatory. BACK NEXT

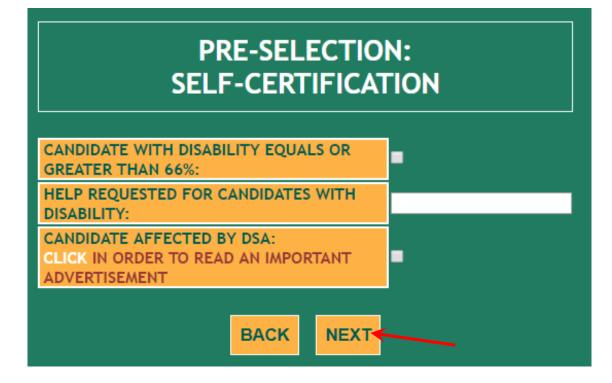
## INSERT INFO REGARDING YOUR PERMANENT RESIDENCE

IF YOUR CURRENT RESIDENCE COINCIDES WITH YOUR PERMANENT RESIDENCE, THE SYSTEM WILL AUTOMATICALLY FILL IN THE OTHER FIELDS.

## ONCE INSERTED YOUR DATA, CLICK ON NEXT

Level 2 Master Course <u>Protection against CBRNe events</u>





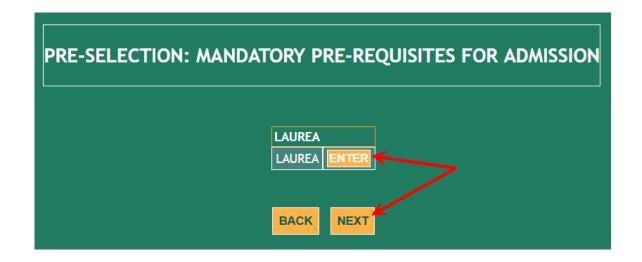
SELECT AN OPTION ONLY IN CASE OF DISABILITIES

PRESS **NEXT** BUTTON TO CONTINUE YOUR PRE-APPLICATION

Level 2 Master Course Protection against CBRNe events



## INSERT INFO ABOUT YOUR DEGREE ('Laurea') AND PRESS **NEXT** TO CONTINUE



Level 2 Master Course <u>Protection against CBRNe events</u>



## FILL IN THE FOLLOWING FIELDS AND CLICK ON **ADD**

#### PLEASE FILL THE FOLLOWING DOCUMENT

UNIVERSITA' *	Università estera
lezionare l'universita' nella quale si e' conse	guita la laurea che si dichiara
TIPO TITOLO *	Select
ndicare il tipo di titolo di laurea conseguito	Select LAUREA VECCHIO ORDINAMENTO LAUREA TRIENNALE
LAUREA CONSEGUITA *	LAUREA SPECIALISTICA
ndicare quale laurea si e' conseguita o si inter	AUREA SPECIALISTICA A CICLO UNICO
CONSEGUITO *	NO AE2
VOTO	
roto conseguito	
LODE	● YES © NO
VOTAZIONE MAX	Select 🔨
otazione massima della laurea ( 100 o 110 )	
DATA CONSEGUIMENTO	
gg/mm/aaaa) data di conseguimento della lau	rea
ANNO ACCADEMICO DI CONSEGUIMENTO	
aaaa/aaaa) anno accademico di conseguiment	to della laurea
	Fields marked with * are mandatory.
	The as the rest what all the head of y.
	BACK ADD

#### FOR FOREIGN STUDENTS:

UNFORTUNATELY, THE SYSTEM NOW IS ONLY IN ITALIAN. HOWEVER, WE CAN HELP YOU IN FILLING IN THE FORM

<u>UNIVERSITA'</u> - INSERT 'UNIVERSITA' ESTERA' ('foreign University') <u>TIPO TITOLO</u> – INDICATE THE LEVEL OF DEGREE AWARDED: SELECT 'LAUREA TRIENNALE' IN CASE OF BACHELOR'S DEGREE OR LAUREA SPECIALISTICA FOR MASTER DEGREE

<u>LAUREA CONSEGUITA</u> – ('awarded degree') INDICATE THE TITLE OF DEGREE

<u>CONSEGUITO</u> – ('awarded') – SELECT YES or NO <u>VOTO</u> – ('score') IT IS JUST ALLOWED THE INSERTION OF SCORE ACCORDING TO THE ITALIAN SYSTEM (i.e. a score out of 110) <u>LODE</u> – ('honour') SELECT YES OR NO <u>VOTAZIONE MAX</u> – ('maximum score') – INDICATE WHICH IS THE SCORE MAXIMUM ACHIEVABLE (between 100 and 110) <u>DATA CONSEGUIMENTO</u> - ('date of graduation') - INSERT THE DATE OF GRADUATION. THE CORRECT FORMAT TO BE USED IS

mm/dd/yyyy

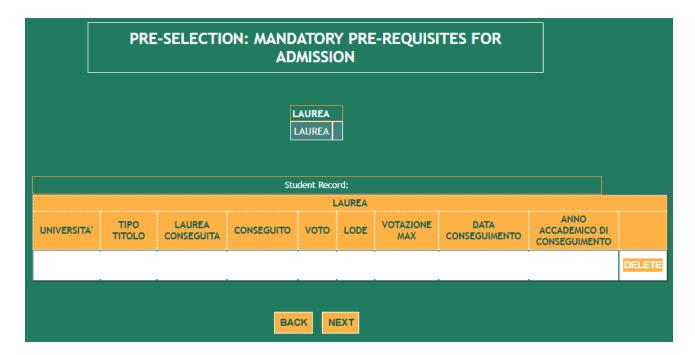
<u>ANNO ACCADEMICO DI CONSEGUIMENTO</u> - ('Academic year of graduation') – INSERT THE ACADEMIC YEAR IN THE FORMAT yyyy/yyyy. FOR EXAMPLE, IF THE DATE OF YOUR GRADUATION IS 20/03/2017 INSERT 2016/2017

Level 2 Master Course Protection against CBRNe events



## THE SYSTEM WILL PROVIDE A SUMMARY OF THE DEGREE INSERTED

## CLICK NEXT TO CONTINUE



PRE-ENROLLMENT GUIDELINES

Level 2 Master Course Protection against CBRNe events



THE APPLICATION FORM IS COMPLETED. PRINT THE APPLICATION AND **TAKE NOTE OF THE CTRL CODE**. YOU WILL RICEIVE ALSO AN EMAIL AS CONFIRMATION OF YOUR PRE-APPLICATION. NOW THE PROCEDURE NEEDS TO BE VALIDATE.

### Please note that at this step the amount to be paid on the application form will be 0.

The application procedure has been successfully completed.					
To regularize the enrollment, please, pay the amount (if requested) by using the Invoice attached to the Application.					
Foreign students residing abroad must validate the amount 0 by entering the fiscal code, CTRL and AUTH values.					
Please take note of the following ctrl number					
PRINT APPLICATION					
In case you have trouble viewing the application, right click on your mouse and click on 'Save object with name'. The document will be saved on your computer. Then you can open the document with Acrobat Reader, which is downloadable at http://www.adobe.com					

Level 2 Master Course <u>Protection against CBRNe events</u>



## YOU CAN VALIDATE YOUR PRE-APPLICATION GOING BACK TO THE WEBSITE 'DELPHI' https://delphi.uniroma2.it/totem/jsp/index.jsp

### SELECT THE ENGLISH FLAG



Level 2 Master Course Protection against CBRNe events



## CLICK ON STUDENT SECTION



Level 2 Master Course Protection against CBRNe events




## SELECT A. POSTGRADUATE COURSES



Level 2 Master Course <u>Protection against CBRNe events</u>



## SELECT 1. SPECIALIZATION COURSES - MASTER



Level 2 Master Course <u>Protection against CBRNe events</u>



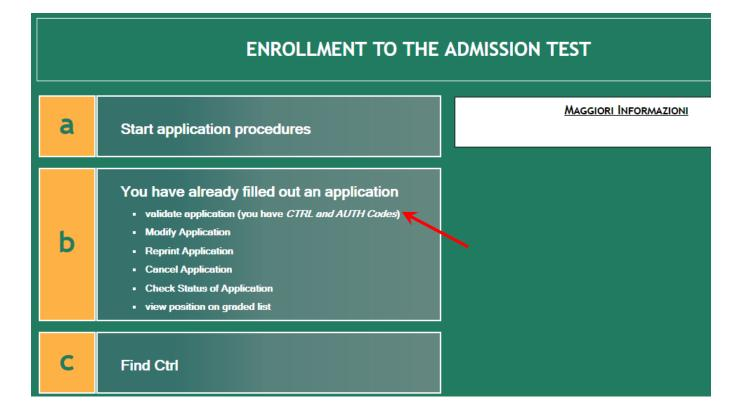
## CLICK ON 1. ENROLLMENT TO THE ADMISSION TEST FOR THE MASTER/SPECIALIZATION COURSES



Level 2 Master Course <u>Protection against CBRNe events</u>



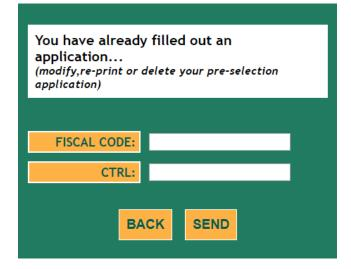
## CLICK ON **b. YOU HAVE ALREADY FILLED OUT AN APPLICATION –** VALIDATE APPLICATION (you have CTRL and AUTH Codes)



Level 2 Master Course <u>Protection against CBRNe events</u>




## INSERT THE FISCAL CODE (A TEMPORARY FISCAL CODE HAS BEEN GENERATED FOR FOREIGN STUDENTS – IT IS INDICATED UNDER THE BAR CODE OF YOUR APPLICATION REQUEST) AND THE CTRL CODE.



Level 2 Master Course Protection against CBRNe events



## CLICK ON PAYMENT VALIDATION. THEN, PRINT THE VALIDATION



## YOUR PRE-APPLICATION IS NOW COMPLETED!

Level 2 Master Course Protection against CBRNe events





SECRETARIAT International Master Courses in Protection against CBRNe events

info@mastercbrn.it

Phone: +39 06 7259 7201

## www.mastercbrn.com



Level 2 Master Course <u>Protection against CBRNe events</u>